

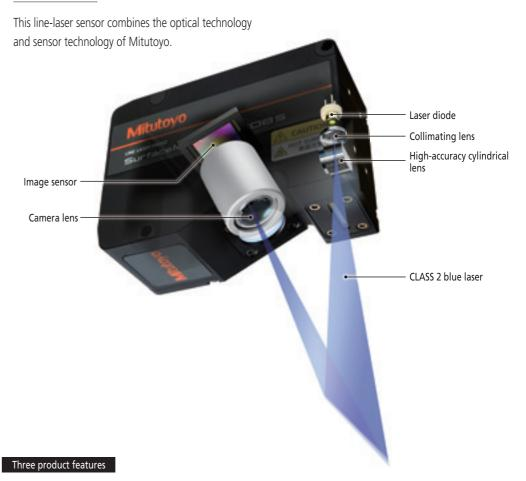


Non-contact Line-laser Sensor SurfaceMeasure 1008S





#### Product structure



# — (1) High-accuracy and environment-resistant sensor

The sensor itself is guaranteed for an accuracy of 20  $\mu$ m (1  $\sigma$ ) and a Z repeatability of 0.5  $\mu$ m. It has also achieved the IP67 protection level, providing stable measurements.

# — (2) Supporting automated measurement

The **SurfaceMeasure 1008S** can obtain the profiles and three-dimensional shapes of measurement workpieces at high speed (a maximum frame rate of 10 kHz) and make an automatic judgement inside the sensor. It is also equipped with a parts matching function that allows the measurement tool to be applied throughout, regardless of the orientations of the parts being measured. Measurements can be taken without performing alignment.

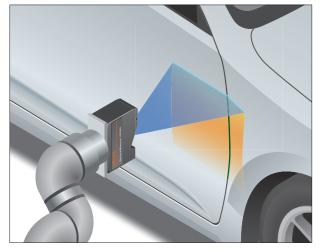
## -(3) Simple operability

The software supports intuitive operation and is built into the sensor (software installation is not required), so you can use it immediately after mounting.

### **APPLICATION**

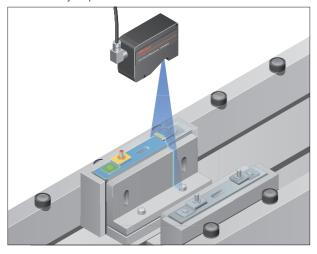
Automobile industry

Panel gap inspection



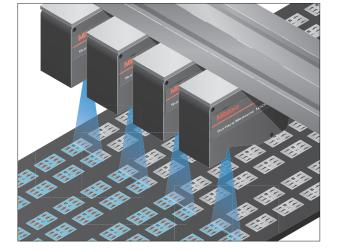
Electric vehicle battery industry

Cell assembly inspection



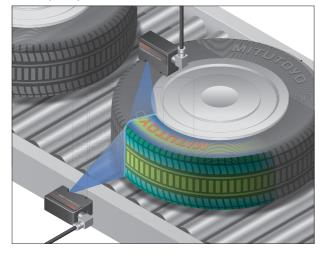
Electrical and electronic industries

Connector pin inspection



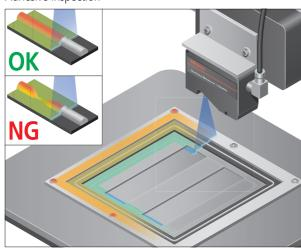
Rubber and tire industries

Tire shape inspection



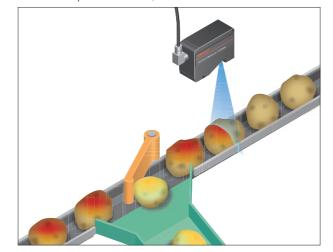
Electrical and electronic industries

Adhesive inspection



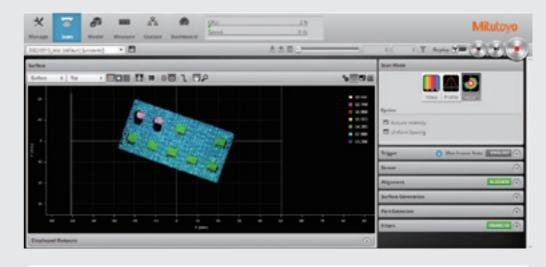
Food industry

Standard inspection of food, etc.



### **SOFTWARE**

# Powerful interface with excellent operability and functionality



- Excellent operability simply by using a mouse
- Simple and intuitive interface
- Web browser-based, no need to install software
- Various built-in measurement tools
- 2D and 3D data can be obtained

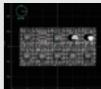


# Easy-to-configure measuring system

### Measurement tool


- Pattern matching
- Countersink Hole
- OCR (Optical character recognition)
   Pattern matching
- Gap & Flush
- Groove
- Size

Various measurement tools such as these are





Gap & Flush



Countersink Hole



Groove



Mitutoyo C

**Emulator** 

Using the emulator makes it possible to consider measurement conditions or make an analysis with obtained data even when offline.



#### SurfaceMeasure1008S

#### Specifications

Code No.		553-100	
Maximum measuring width		100 mm	
Measuring range		80 mm	
Working distance		80 mm	
Scanning error (1 $\sigma$ ) *1		20 μm	
Frame rate		Max. 10 kHz	
		CLASS 2	
	EN/IEC	(IEC 60825-1: 2014, EN 60825-1: 2014+A11:2021)	
		CLASS 2 (JIS C 6802: 2014)	
Laser medium	Semiconductor laser		
Wavelength	405 nm (visible)		
Max. output	2.2 mW		
Mass		650 g	
Operating temperature		0 °C to 40 °C	
Operating humidity		RH 20 to 80%, non-condensing	
Storage temperature		-30 °C to 70 °C	
Storage humidity		RH 20 to 95%, non-condensing	
IP code		IP 67 *2	
Power supply (power consumption)		24 to 48 VDC (15 W)	
	Wavelength	80 mm 80 mm 20 μm Max. 10 kHz  EN / IEC  JIS  Laser medium Semiconductor Wavelength 405 nm (visib) Max. output 2.2 mW 650 g 0 °C to 40 °C RH 20 to 80% -30 °C to 70 ° RH 20 to 95% IP 67 *2	

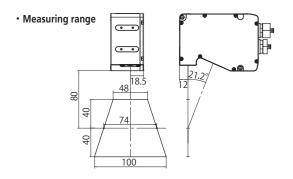
<sup>\*1</sup> Accuracy inspection environment: Temperature 20  $^\circ\!\!\! C \pm 1\,^\circ\!\!\! C$  , Humidity 50%RH  $\pm$  10%RH Measurement workpieces: Specified reference ball for inspection (  $\phi$  30 mm)

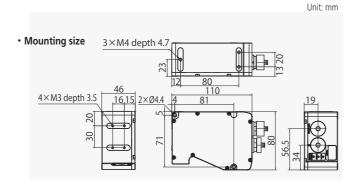
Inspection method: Determined by Mitutoyo-specified inspection method.

The operating environment and the storage environment are different from the guaranteed accuracy environment.

\*2 Measuring accuracy may deteriorate if any water droplet or dust particle adheres to the optical path.

### **External dimensions**





#### Sensor networking hub Master

In the multi-sensor system, this device is used for distributing power to sensors and synchronizing the sensors. Input: Power supply 24 to 48 V, Laser Enable input, Encoder input, External input



Code No.	Product Name	Remarks
02AQL401	Master810	Accepting a maximum of 8 sensors
02AQL402	Master2410	Accepting a maximum of 24 sensors

#### Master cable

Cable for the connection between sensor and Master.



Specifications	Sensor side	M16 connector (Straight or 90° upward-pointing can be selected)
	Power supply side	RJ45 (Connect to Master)
	Communication side	RJ45 (Ethernet connection)

Code No.	Product Name	Remarks
02AQL373	2 m Power and Ethernet Master	2 × RJ45 ends
02AQL374	5 m Power and Ethernet Master	2 × RJ45 ends
02AQL375	10 m Power and Ethernet Master	2 × RJ45 ends
02AQL376	15 m Power and Ethernet Master	2 × RJ45 ends
02AQL377	20 m Power and Ethernet Master	2 × RJ45 ends
02AQL378	25 m Power and Ethernet Master	2 × RJ45 ends
02AQL391	2 m Power and Ethernet Master 90deg	2 × RJ45 ends, 90° connector
02AQL392	5 m Power and Ethernet Master 90deg	2 × RJ45 ends, 90° connector
02AQL393	10 m Power and Ethernet Master 90deg	2 × RJ45 ends, 90° connector
02AQL394	15 m Power and Ethernet Master 90deg	2 × RJ45 ends, 90° connector
02AQL395	20 m Power and Ethernet Master 90deg	2 × RJ45 ends, 90° connector
02AQL396	25 m Power and Ethernet Master 90deg	2 × RJ45 ends, 90° connector

#### **Power and Ethernet cable**

Cable to supply and control power without using the Master for the sensor



Specifications	Sensor side	M16 connector (Straight or 90° upward-pointing can be selected)
	Power supply side	Flying lead
	Communication side	RJ45 (Ethernet connection)

Code No.	Product Name	Remarks
02AQL367	2 m Power and Ethernet	1 × Open wire end, 1 × RJ45 end
02AQL368	5 m Power and Ethernet	1 × Open wire end, 1 × RJ45 end
02AQL369	10 m Power and Ethernet	1 × Open wire end, 1 × RJ45 end
02AQL370	15 m Power and Ethernet	1 × Open wire end, 1 × RJ45 end
02AQL371	20 m Power and Ethernet	1 × Open wire end, 1 × RJ45 end
02AQL372	25 m Power and Ethernet	1 × Open wire end, 1 × RJ45 end
02AQL385	2 m Power and Ethernet 90deg	$1 \times$ Open wire end, $1 \times$ RJ45 end, $90^{\circ}$ connector
02AQL386	5 m Power and Ethernet 90deg	$1 \times$ Open wire end, $1 \times$ RJ45 end, $90^{\circ}$ connector
02AQL387	10 m Power and Ethernet 90deg	1 × Open wire end, 1 × RJ45 end, 90° connector
02AQL388	15 m Power and Ethernet 90deg	$1 \times$ Open wire end, $1 \times$ RJ45 end, $90^{\circ}$ connector
02AQL389	20 m Power and Ethernet 90deg	$1 \times$ Open wire end, $1 \times$ RJ45 end, $90^{\circ}$ connector
02AQL390	25 m Power and Ethernet 90deg	$1 \times$ Open wire end, $1 \times$ RJ45 end, $90^{\circ}$ connector

#### I/O cable

Cable to connect the external I/O device to the sensor



Specifications	Sensor side	M16 connector (Straight or 90° upward-pointing can be selected)
	I/O device side	Flying lead
	Encoder input (2-phase square-wave signals Phase A, Phase B, Phase Z), Trigger input, Digital output, RS-485 output	

Note: Sensors cannot be synchronized by the signals input to and output from each sensor through this cable.

Code No.	Product Name	Remarks
02AQL361	2 m I/O	Open wire end
02AQL362	5 m I/O	Open wire end
02AQL363	10 m I/O	Open wire end
02AQL364	15 m I/O	Open wire end
02AQL365	20 m I/O	Open wire end
02AQL366	25 m I/O	Open wire end
02AQL379	2 m I/O 90deg	Open wire end, 90° connector
02AQL380	5 m I/O 90deg	Open wire end, 90° connector
02AQL381	10 m I/O 90deg	Open wire end, 90° connector
02AQL382	15 m I/O 90deg	Open wire end, 90° connector
02AQL383	20 m I/O 90deg	Open wire end, 90° connector
02AQL384	25 m I/O 90deg	Open wire end, 90° connector

7



Whatever your challenges are, Mitutoyo supports you from start to finish.

Mitutoyo is not only a manufacturer of top quality measuring products but one that also offers qualified support for the lifetime of the equipment, backed up by comprehensive services that ensure your staff can make the very best use of the investment.

Apart from the basics of calibration and repair, Mitutoyo offers product and metrology training, as well as IT support for the sophisticated software used in modern measuring technology. We can also design, build, test and deliver bespoke measuring solutions and even, if deemed cost-effective, take your critical measurement challenges in-house on a sub-contract basis.



# Find additional product literature and our product catalogue

https://www.mitutoyo.co.jp/global.html

Our products are classified as regulated items under Japanese Foreign Exchange and Foreign Trade Law.

Please consult us in advance if you wish to export our products to any other country.

If the purchased product is exported even though it is not a regulated item (Catch All controls item), the

If the purchased product is exported, even though it is not a regulated item (Catch-All controls item), the customer service available for that product may be affected. If you have any questions, please consult your local Mitutoyo sales office.

Note: Product illustrations are without obligation. Product descriptions, in particular any and all technical specifications, are only binding when explicitly agreed upon.

MITUTOYO and MiCAT are either registered trademarks or trademarks of Mitutoyo Corp. in Japan and/or other countries/regions. Other product, company and brand names mentioned herein are for identification purposes only and may be the trademarks of their respective holders.

All information contained in this brochure is current as of June 2023.



#### **Mitutoyo Corporation**

20-1, Sakado 1-Chome, Takatsu-ku, Kawasaki-shi,

Kanagawa 213-8533, Japan

T+81 (0) 44 813-8230

F +81 (0) 44 813-8231

https://www.mitutoyo.co.jp